# AOU E-library Tutorial



Done by:

Learning Resource Center Team

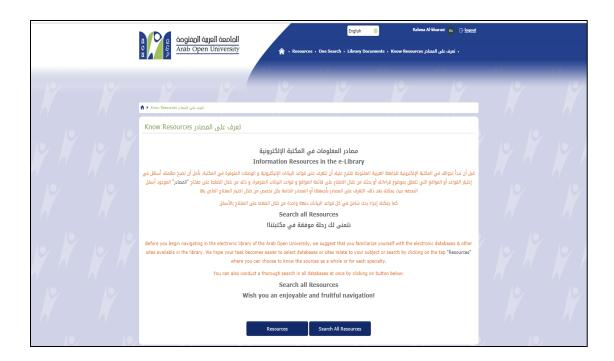
Arab Open University- Oman



### About AOU E-library

The AOU E-library portal has unlimited access to many electronic databases. The following databases are the most popular databases in AOU E-library:

- 1) EBSCO
- 2) ProQuest Central
- 3) Springer
- 4) Oxford University Press
- دار المنظومة EduSearch
- 6) ALMANHAL المنهل





## How to login to AOU E-library

## طريقة الدخول للمكتبة الإلكترونية

الدخول لنظام LMS Login in LMS



اختيار رابط المكتبة الإلكترونية Click AOU e-Library Icon



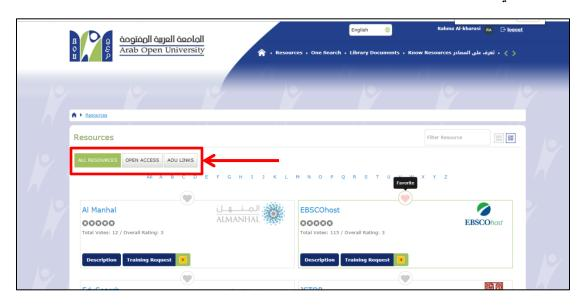
الواجهة الرئيسية للمكتبة الإلكترونية E-Library Interface





#### How to search in E-Resources

## طريقة البحث في المصادر الإلكترونية



#### : Search in all sources

## 1) البحث في جميع المصادر

To search in all databases which are the Arab Open University subscribed in such as: EBSCO, ProQuest Central, Springer, EduSearch, ALMANHAL, JSTOR, and SAGE JOURNALS.

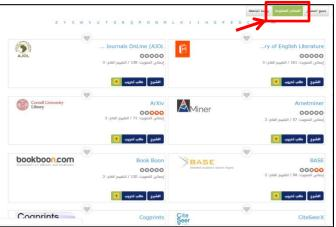


#### : Search in Open Access Sources

## 2) البحث في المصادر المفتوحة

To Search in the open access sources which are include different scientific websites, journals, and books. Most of these sources are available for students for free to download and browse such as: OXFORD ENGLISH DICTIONARY, ERIC, DOAJ, ELSEVIER, ETC.

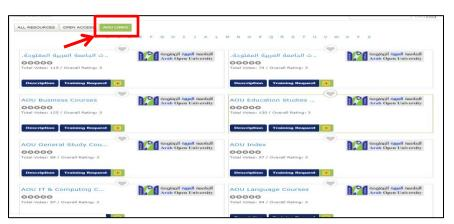




#### : Search in AOU Links

## 3) البحث في روابط الجامعة العربية المفتوحة

To Search in the sources that are developed by Arab Open University in different branches. These sources are including: AOU researches, Aou Conferences, Aou video courses in different subjects (Business, IT, English Language, and General studies courses.



#### **How to search in databases?**

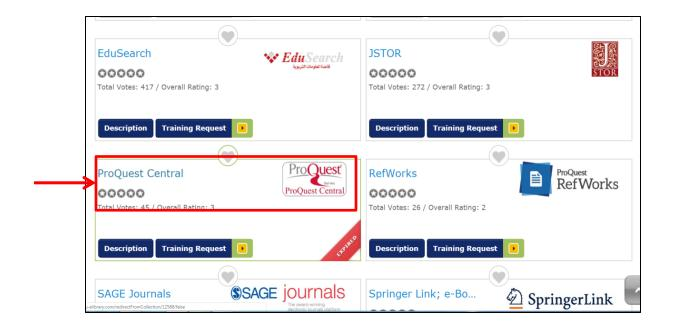
There are some examples of using and searching the databases:

- 1) ProQuest Central
- 2) EBSCOHost
- 3) Springer Link (E-Books & E-Journals)

## ProQuest Central

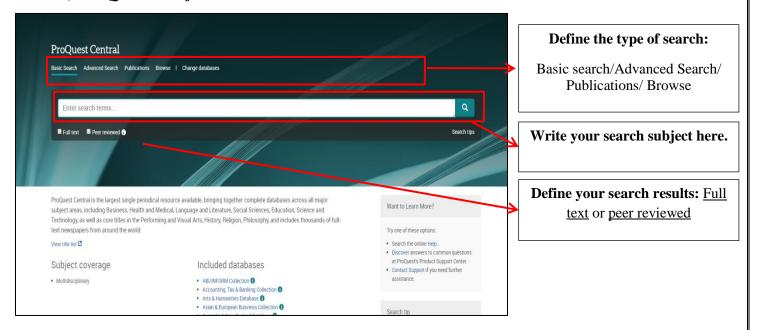


ProQuest Central is the largest single periodical resource available, bringing together complete databases across all major subject areas, including Business, Health and Medical, Language and Literature, Social Sciences, Education, Science and Technology, as well as core titles in the Performing and Visual Arts, History, Religion, Philosophy, and includes thousands of full-text newspapers from around the world.



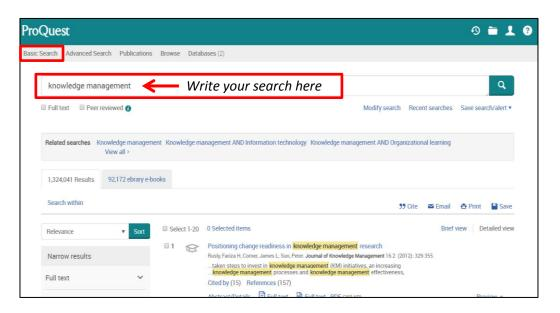


#### 1) ProQuest Interface:



#### 2) searching:

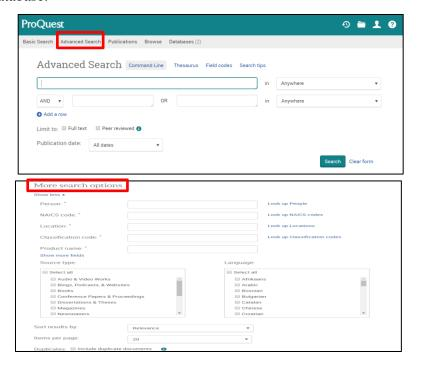
#### a. Basic Search:





#### **b.** Advanced search:

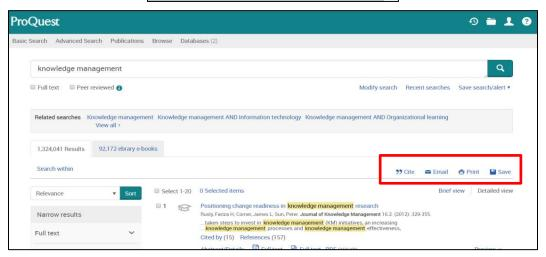
You can limit your research by using the <u>Advanced Search</u> icon from the above side of database.



#### **\*** More Options:

Select one of the following options:







**Cite:** Click **Cite** to create a formatted citation you can include in a bibliography.



Email: Email an item to yourself and others. You can specify the level of available document detail (Citation, abstract, indexing, full text, etc.) you want to send, as well as selecting a citation format. In the case of emails in PDF format, you can also specify a page or page range to include in the email.

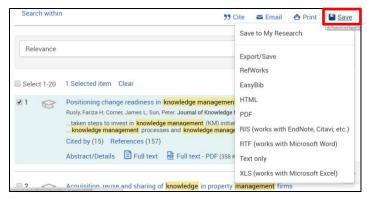


➤ <u>Print:</u> Click **Print** to open a version of the currently displayed document formatted for printing. Navigation options and interface elements are removed. Then, use your browser to print the page.



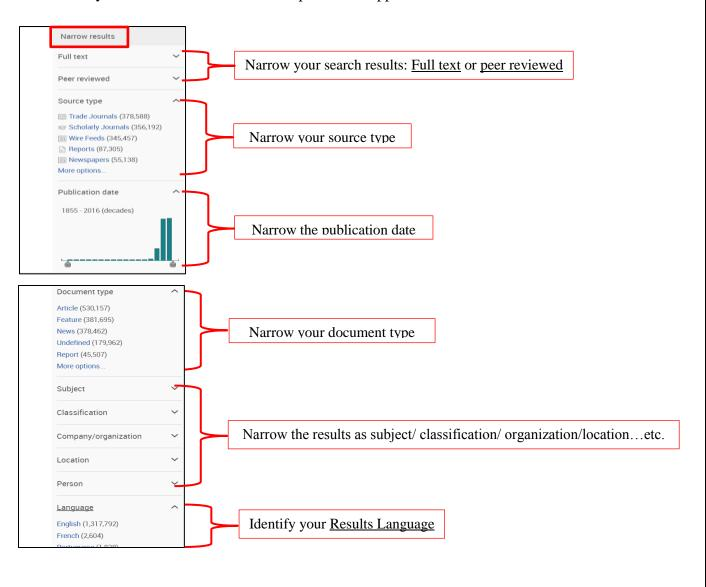


**Save:** To **save** your research result or export them to the following options:



#### 1) Refining Results:

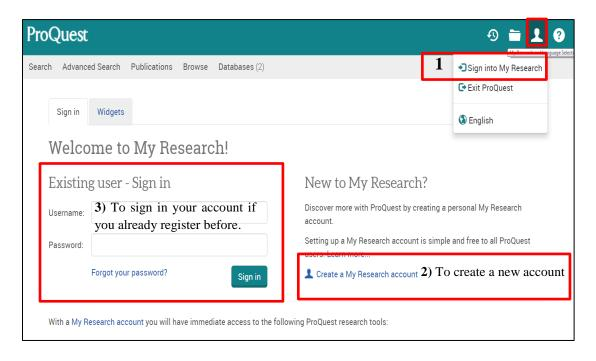
Narrow your research results from the options that appear at the left side of database.





#### 2) Creating a new account:

To create an account in the *ProQuest Database*, follow the following steps:



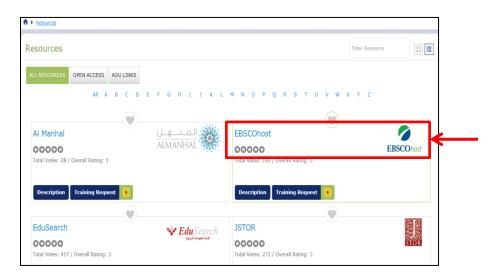
#### **EBSCOHost**

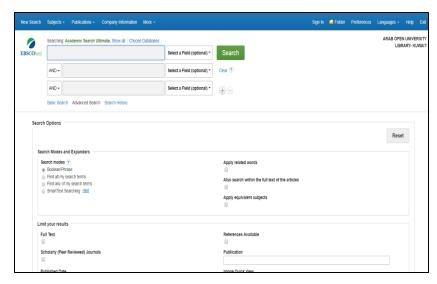


EBSCOhost Databases and discovery technologies are the most-used, premium online information resources for tens of thousands of institutions worldwide, representing millions of end-users.

#### 1) Login to database:

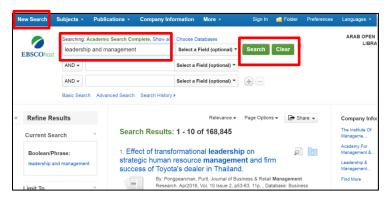
➤ Log in to <u>EBSCOHost</u> database.



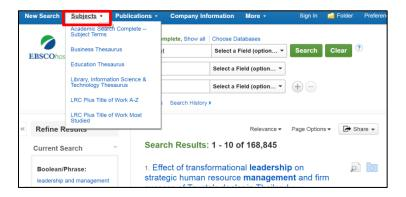


#### 2) Searching:

a. simple search



b. Search by subjects:



c. Search by Publications:

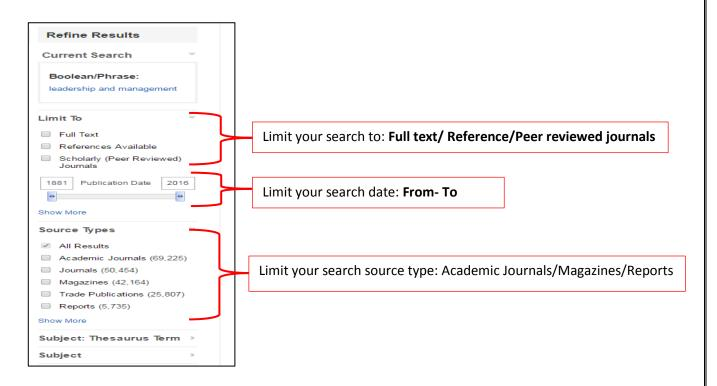




#### d. More (Search images/Business Videos...etc.):



#### 3) Refining Results:





#### 4) Creating a new account in EBSCOhost:





**Springer Link** is Springer's comprehensive online delivery platform, providing easy access to millions of STM resources. It is Providing researchers with access to millions of scientific documents from journals, books, series, protocols and reference works. 9,292,149 resources. Access are available to:

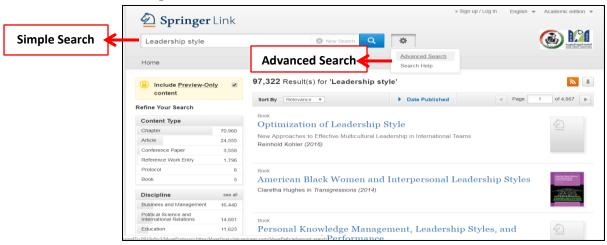
- 3130 e-Journal. 2200 of them are in English; 1976 with Full-Text.
- ➤ 184364 e-Books. More than 100,000 are in English; 99934 will Full-text.
- 40214 Protocols; 62 with Full-Text.
- > 551 Reference work (handbook, Guide, Encyclopedia and Assays); 322 with Full-Text.

### 1) Interface:





### 2) Search (Simple Search & Advanced Search):

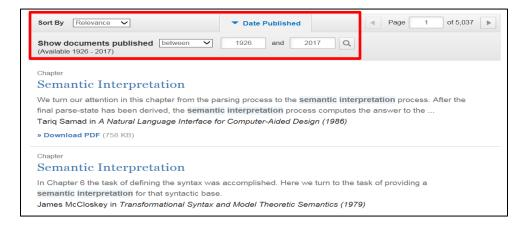


#### • Simple search

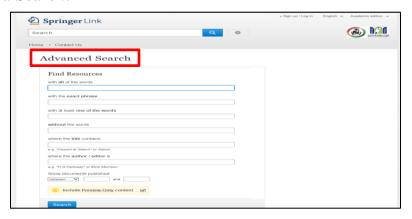
o Refine Your Search (Content Type/ Discipline/Sub-discipline/Language)



o Refine the *Date Published*:

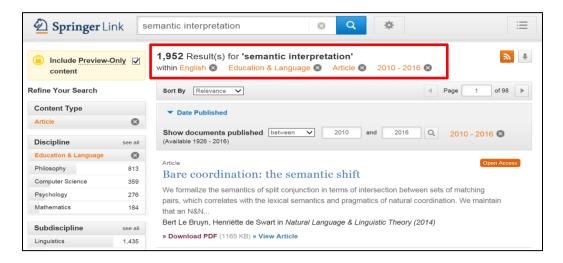


#### • Advanced Search:



#### • Removing Filters:

Click the  $(\times)$  in the right of a refinement to remove it. You can remove individual values within any of the refinement fields; however, you cannot remove the initial search terms.



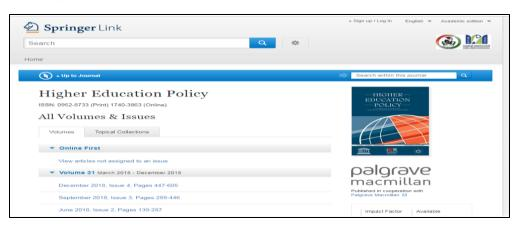


#### 3) Browse:

You can browse your search by subject /Discipline



An example of (Education discipline, Journals and selected Higher Education Policy)



## 4) Creating Account:

